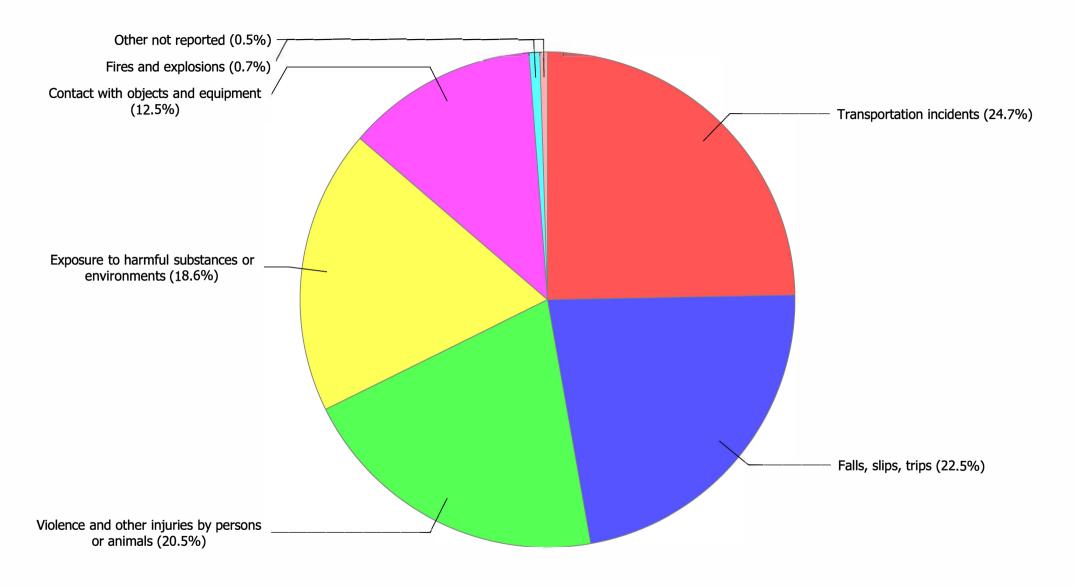
## Workplace fatal injuries by event or exposure, private industry, California, 2020 (409 total fatal injuries)

| Characteristics                                   | Value |
|---|-------|
| Transportation incidents                          | 101   |
| Falls, slips, trips                               | 92    |
| Violence and other injuries by persons or animals | 84    |
| Exposure to harmful substances or environments    | 76    |
| Contact with objects and equipment                | 51    |
| Fires and explosions                              | 3     |
| Other not reported                                | 2     |

# Workplace fatal injuries by event or exposure, private industry, California, 2020 (409 total fatal injuries)

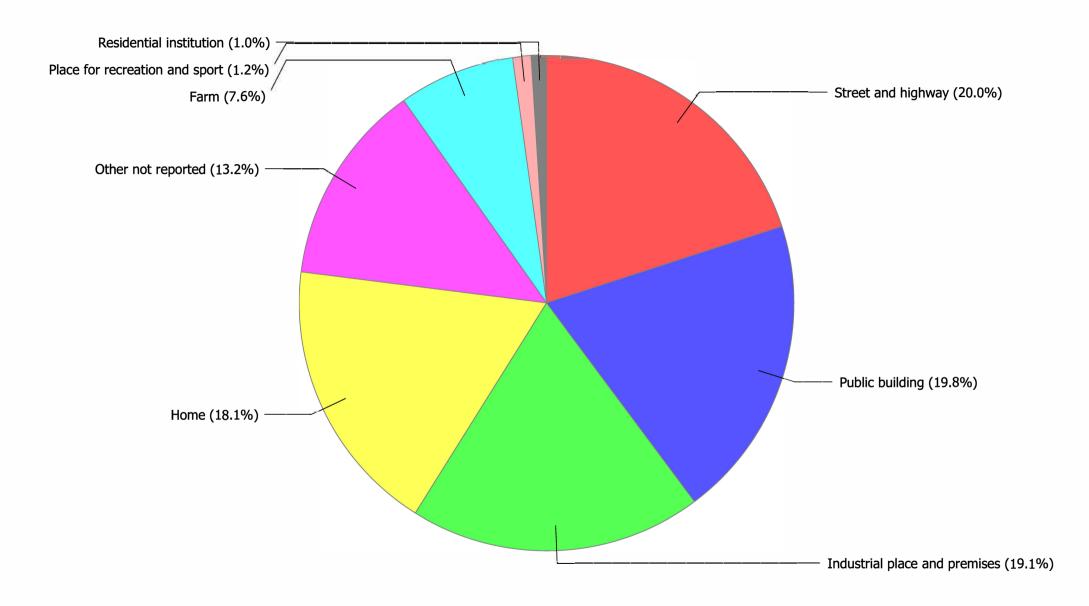


[SOURCE: U.S. Bureau of Labor Statistics, U.S. Department of Labor, 2021]

### Fatal work injuries by location, private industry, California, 2020 (409 total fatal injuries)

| Characteristics                | Value |
|--------------------------------|-------|
| Mine and quarry                | -     |
| Street and highway             | 82    |
| Public building                | 81    |
| Industrial place and premises  | 78    |
| Home                           | 74    |
| Other not reported             | 54    |
| Farm                           | 31    |
| Place for recreation and sport | 5     |
| Residential institution        | 4     |

## Fatal work injuries by location, private industry, California, 2020 (409 total fatal injuries)

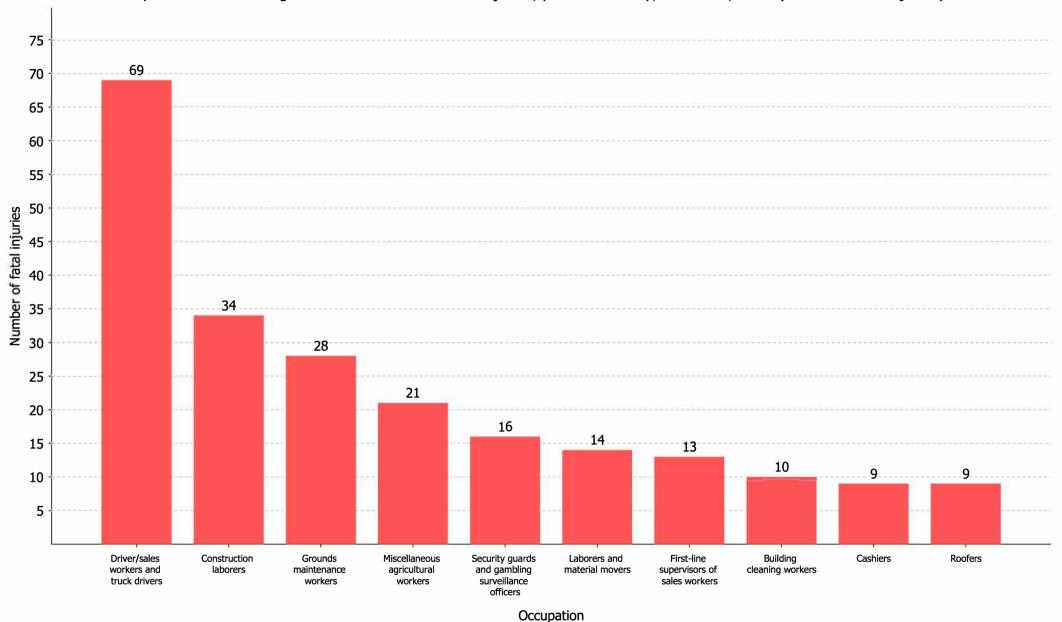


[SOURCE: U.S. Bureau of Labor Statistics, U.S. Department of Labor, 2021]

## Occupations with the largest number of worker fatal injuries, private industry, California, 2020 (409 total fatal injuries)

| Characteristics                                    | Value |
|--|-------|
| Driver/sales workers and truck drivers             | 69    |
| Construction laborers                              | 34    |
| Grounds maintenance workers                        | 28    |
| Miscellaneous agricultural workers                 | 21    |
| Security guards and gambling surveillance officers | 16    |
| Laborers and material movers                       | 14    |
| First-line supervisors of sales workers            | 13    |
| Building cleaning workers                          | 10    |
| Cashiers   | 9     |
| Roofers  | 9     |

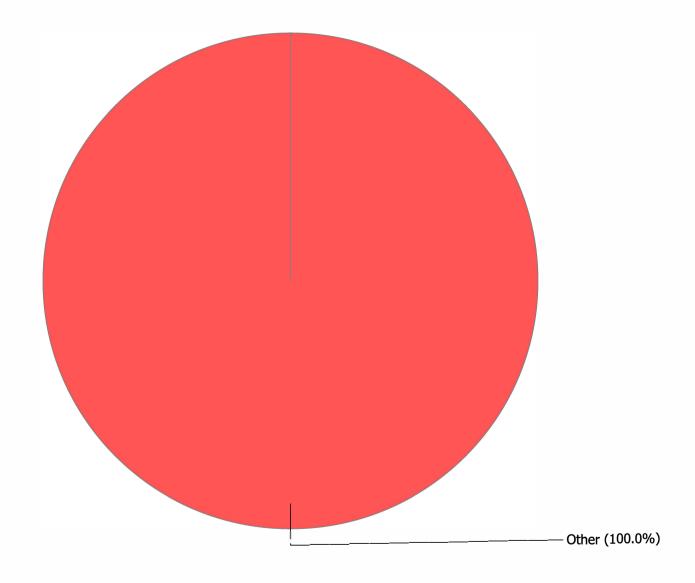
## Occupations with the largest number of worker fatal injuries, private industry, California, 2020 (409 total fatal injuries)



[SOURCE: U.S. Bureau of Labor Statistics, U.S. Department of Labor, 2021]

### Fatal occupational injuries in the mining industry, private industry, California, 2020 (4 total fatal injuries)

| Characteristics                               | Value |
|---|-------|
| Oil and gas extraction                        | -     |
| Coal mining                                   | -     |
| Metal ore mining                              | -     |
| Nonmetallic mineral mining and quarrying      | -     |
| Drilling oil and gas wells                    | -     |
| Support activities for oil and gas operations | -     |
| Other   | 4     |

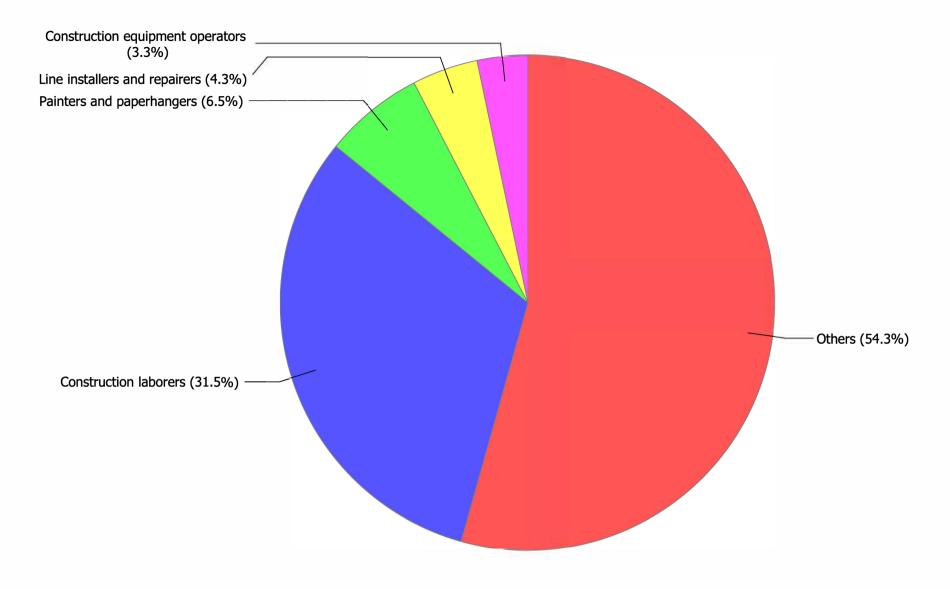


[SOURCE : U.S. Bureau of Labor Statistics, U.S. Department of Labor, 2021]

Occupations in the construction industry with the highest number of fatal injuries, private industry, California, 2020 (92 total fatal injuries)

| Characteristics                  | Value |
|----------------------------------|-------|
| Others                           | 50    |
| Construction laborers            | 29    |
| Painters and paperhangers        | 6     |
| Line installers and repairers    | 4     |
| Construction equipment operators | 3     |

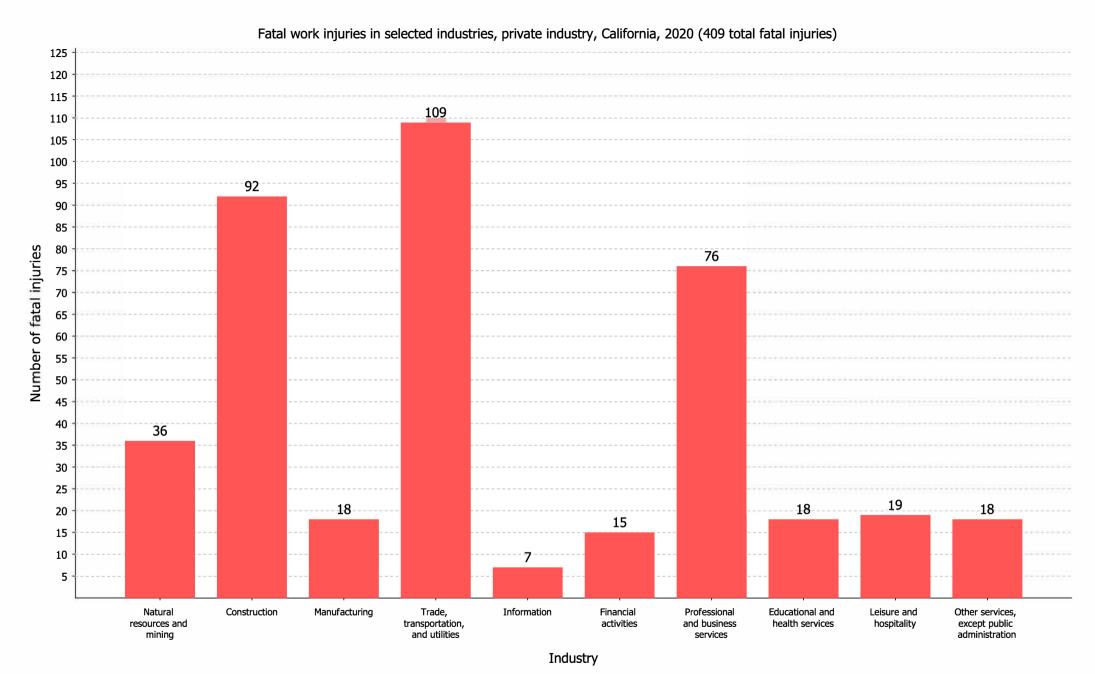
Occupations in the construction industry with the highest number of fatal injuries, private industry, California, 2020 (92 total fatal injuries)



[SOURCE: U.S. Bureau of Labor Statistics, U.S. Department of Labor, 2021]

## Fatal work injuries in selected industries, private industry, California, 2020 (409 total fatal injuries)

| Characteristics                              | Value |
|--|-------|
| Natural resources and mining                 | 36    |
| Construction                                 | 92    |
| Manufacturing                                | 18    |
| Trade, transportation, and utilities         | 109   |
| Information                                  | 7     |
| Financial activities                         | 15    |
| Professional and business services           | 76    |
| Educational and health services              | 18    |
| Leisure and hospitality                      | 19    |
| Other services, except public administration | 18    |



[SOURCE: U.S. Bureau of Labor Statistics, U.S. Department of Labor, 2021]